AB Volvo & Eicher Motors Investor's Meet

March 28th, 2012 - Pithampur

Journey of VECV

Vinod Aggarwal, CEO



Contents

Business Environment

VECV Overview

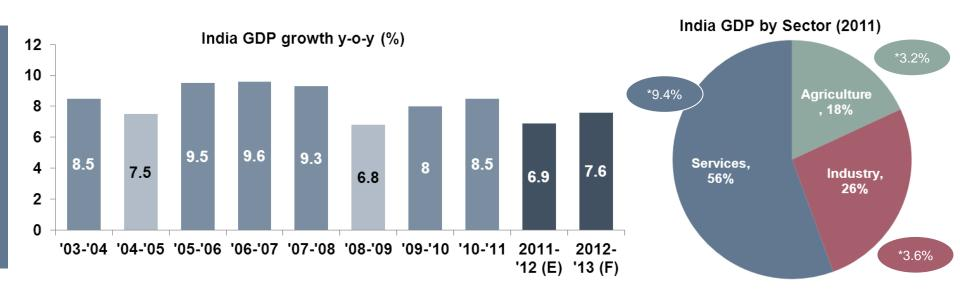
Strategies and Outlook



VOLVO



Indian Economy



* %growth in April to Dec 2011

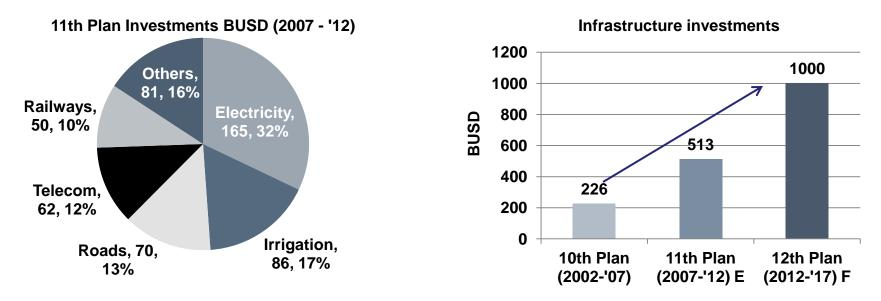
- India GDP @ 1.85 TUSD Nominal GDP (2011) is the 9th largest; 3rd largest by PPP at 4.47 TUSD.
- Economy bounced back strongly from downturn in 2008-'09 with 8% y-o-y GDP growth
- Favorable demographics, fast growing middle class; 1.2 Billion population, driving domestic demand
- High inflation, fiscal deficit, subsidies and slackness in public delivery mechanism impediments to growth

Despite Short term challenges, macro economy fundamentals remain strong

VE COMMERCIAL VEHICLES



India Infrastructure Outlook



• 2011 – '20 projected as decade of infrastructure with plan of 1 TUSD in 12th five year plan (2012-'17)

- 55455 kms Highway planned under the National Highway Development Project (NHDP) of which only 16800 completed bulk of work in coming years
- NHDP needs investment of over 60 BUSD, 60% of which will come from Public Private partnerships
- Up gradation of highways registered 9% growth during April-Dec 2011, with addition of over 1200 kms
- On schedule to award 7300kms in current fiscal (2011-'12); 8,800 kms planned in 2012-'13 fiscal

Even an efficiency of 70% execution of planned investments in infrastructure will be strong boost for CV.

Note: Plan projections are at 2006-07 price levels. An exchange rate of \$1= Rs.40 has been used to ensure comparison at 2006-07 price levels.

VE COMMERCIAL VEHICLES

A VOLVO GROUP AND EICHER MOTORS JOINT VENTURE



Strong Drivers for CV Segment

Demand drivers



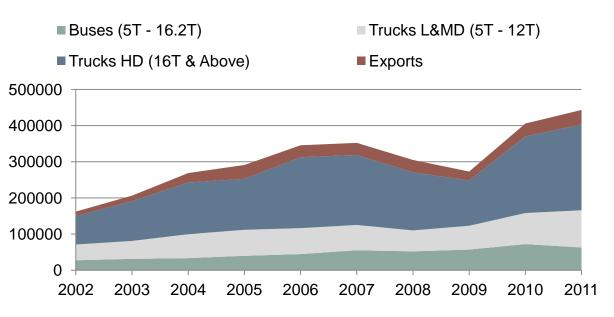
12th Five year plan ambition – huge focus on infrastructure

Strict implementation of ban on overloading

Growth of tier-2 cities – legal limit for town operations

Focus on sustainable, efficient urban mobility systems

5-49 T CV Segment: Domestic and Exports



	2002	2003	2004	2005	2006	2007	2008	2009	2010	2011
Buses (5T - 16.2T)	27635	31547	33521	39928	44759	55262	52259	57186	72300	62950
Trucks L&MD (5T - 12T)	43580	49558	66175	71941	71709	70023	57907	65877	85952	102972
Trucks HD (16T & Above)	78616	110028	143079	140913	196074	193610	160603	125173	211934	237253
Exports	12460	15256	26034	38353	33058	33361	34222	24726	35448	40134
Total	162291	206389	268809	291135	345600	352256	304991	272962	405634	443309

VE COMMERCIAL VEHICLES

A VOLVO GROUP AND EICHER MOTORS JOINT VENTURE



....VECV Milestones since inception...



May 2008: Signing of definitive agreements Jul – Aug 2008: Commencement of JV



May 2010: Launch of MDE Project



Dec 2011: Agreement signed up with UD for Cabin technology



Oct 2008: Volvo Board Visit



April 2011: Reliability Lab Inauguration



Feb 2012: inauguration of State of the Art Transient Test Cells at Engine Development Centre



Jan 2010: Launch of VE-series of Eicher HD trucks



Inauguration of a new 3 S dealership Aggressive addition of Channel touch points – one every 2 -3 weeks in 2011



Feb 2012: Ground Breaking ceremony for Bus Body Plant

"Moving ahead" incorporating the best of both worlds

VE COMMERCIAL VEHICLES

A VOLVO GROUP AND EICHER MOTORS JOINT VENTURE



VECV Strategic Direction

•To be recognized as the industry leader driving modernization in commercial transportation in India and the developing world

•Ambition to reach 100,000 unit Sales by 2015

Innovative products covering the entire product range

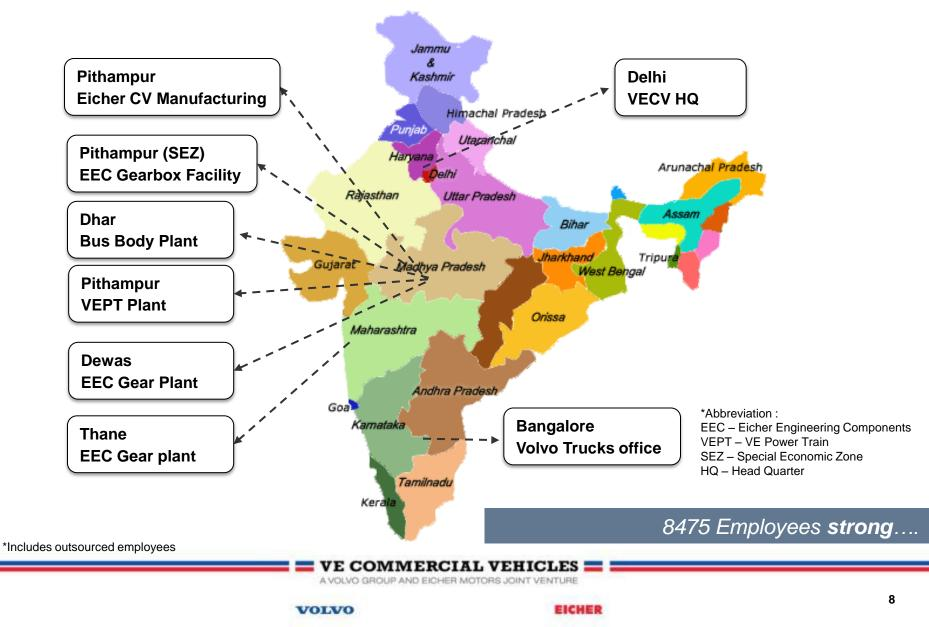
•Comprehensive network with complete geographical coverage



VE COMMERCIAL VEHICLES A VOLVO GROUP AND EICHER MOTORS JOINT VENTURE



VECV Establishment



Strong Corporate Governance

- Institutionalized strong Corporate Governance at VECV
- 3 members from AB Volvo and 3 members from EML on VECV Board
- Strong Management Team.

Aligning with Volvo AB new organization structure

VE COMMERCIAL VEHICLES

A VOLVO GROUP AND EICHER MOTORS JOINT VENTURE



VECV Board



Par Ostberg VECV Board Chairman



Siddhartha Lal EML



Bertil Thorén AB Volvo JV Group



Philippe Divry AB Volvo JV Group



Raul Rai EML



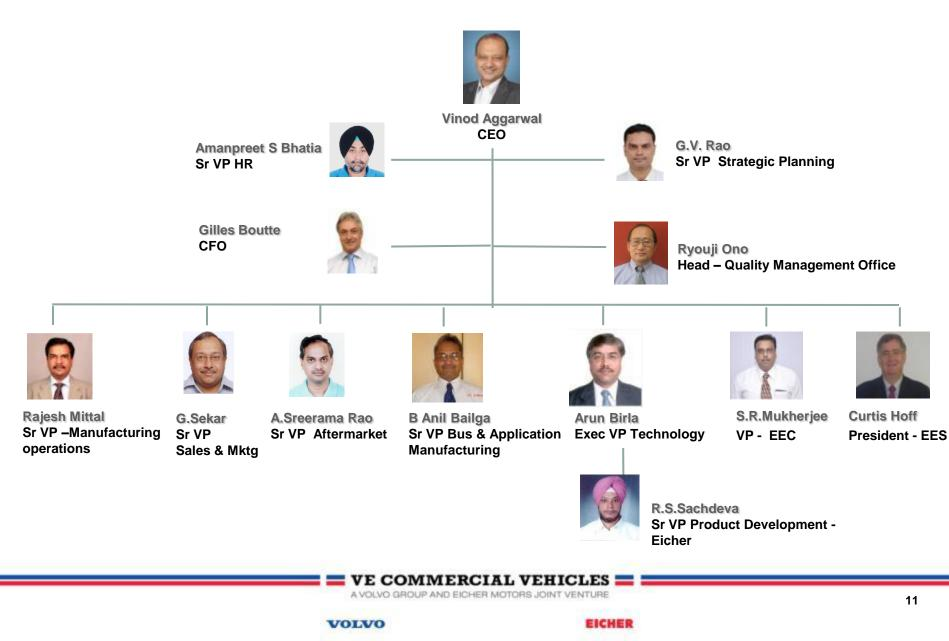
Prateek Jalan EML



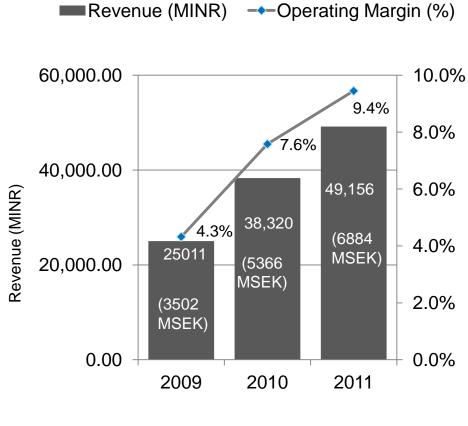
VOLVO



VECV Executive Management Council



VECV Performance



2011 Performance			
Return on Equity (ROE)	24%		
Return on Capital employed (ROCE)	95%		
Operating Margin	9.4%		
Historical Parameters			
Cash generation since inception of JV:	12 BINR / 1.7 BSEK		
Capex Incurred:	7 BINR / 1 BSEK		
Dividend distributed to Share holders	1.7 BINR / 238 MSEK		
Cash Surplus added	3 BINR / 420 MSEK		
Surplus cash on Balance sheet	12 BINR / 1.7 BSEK		

1 SEK = 7.14 INR

Strong recovery from downturn in 2008/09 with steady progress in Operating margin

VE COMMERCIAL VEHICLES

Robust Industry growth outpaced by VECV





Industry grew by 14% CAGR in last 3 years, while VECV grew at CAGR of 27%.

Wide Product range from 5T to 49T GVW Trucks and 21 to 69 seater buses

Best known brand for Fuel Efficiency

Large opportunity in HD segment

Overall VECV market share in 5-49 T CV Segment grew 8.2% in 2008 to 11.3% in 2011

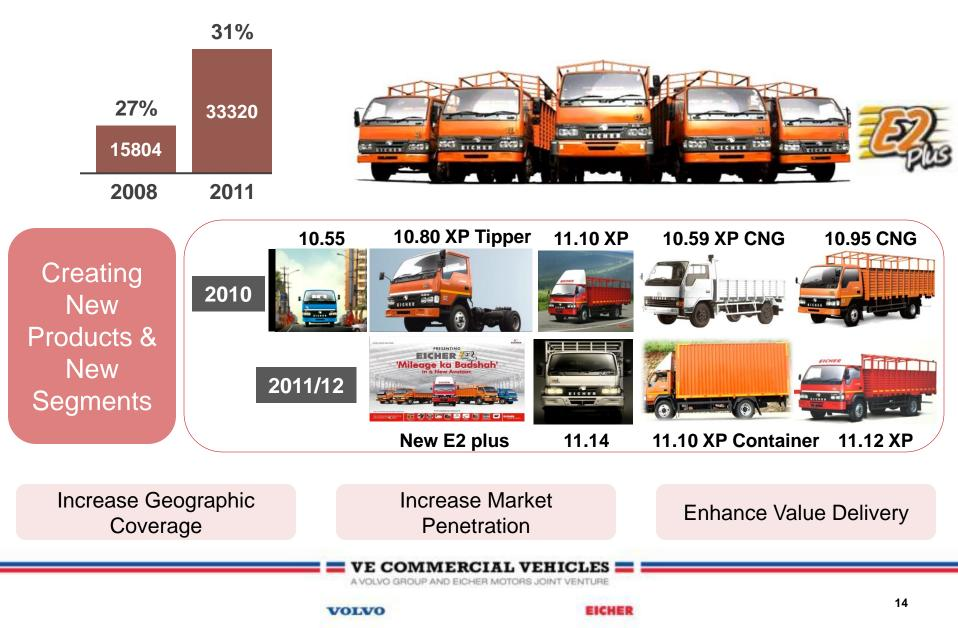
VE COMMERCIAL VEHICLES



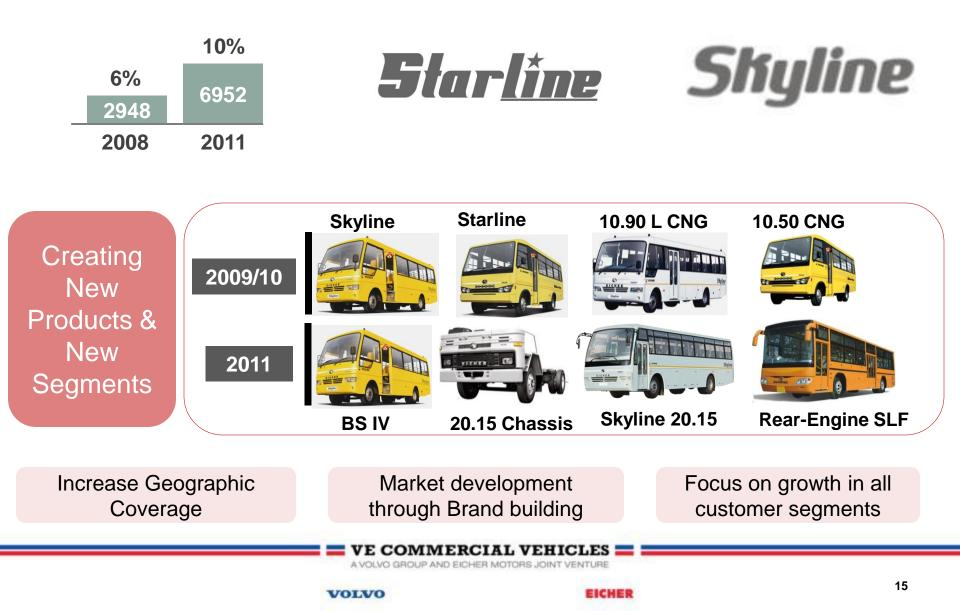




LMD Trucks: on a strong footing

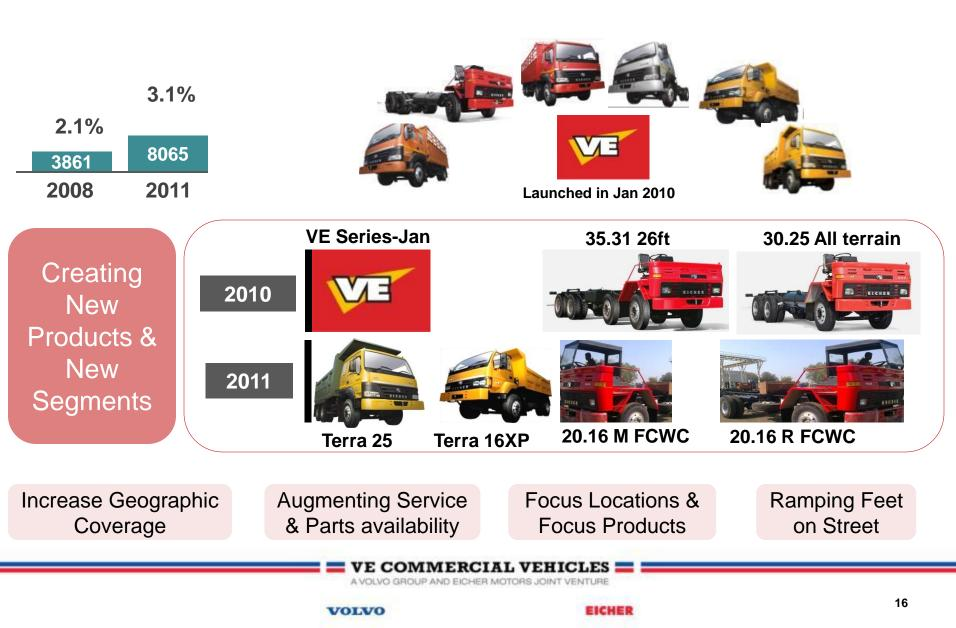


Buses: Dual Range, increased penetration

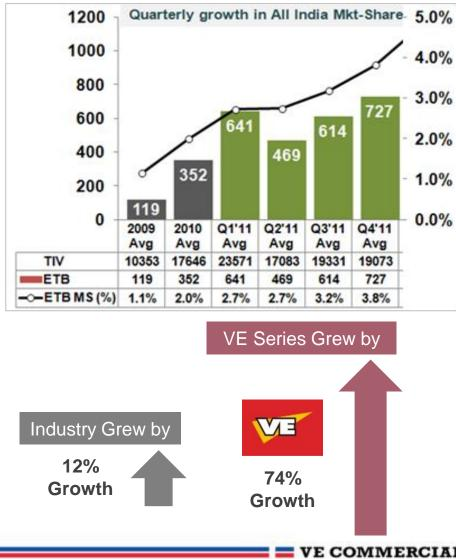


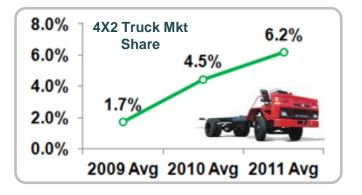


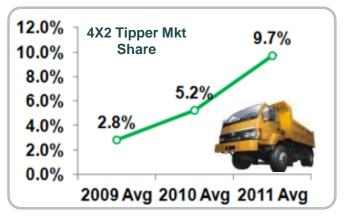
HD Trucks: Strong inroads, biggest opportunity



HD Gaining Momentum through VE Series







HD VE Series grew 6 times more than Industry

Repeat purchases of VE Series account for almost 1/3 rd of sales

VE COMMERCIAL VEHICLES

A VOLVO GROUP AND EICHER MOTORS JOINT VENTURE



Volvo Trucks Product Range in India

Distributed by VECV



70% Market share in European segment...defining premium trucks business in India ...

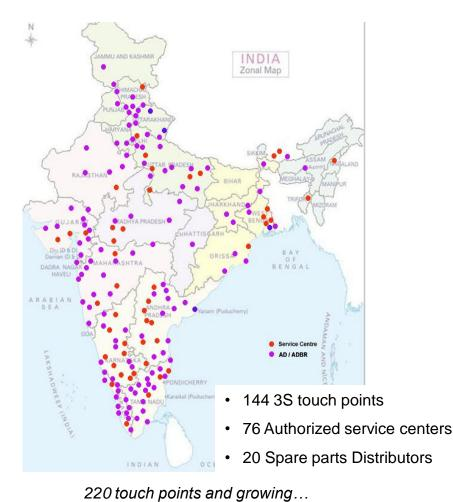
VE COMMERCIAL VEHICLES

A VOLVO GROUP AND EICHER MOTORS JOINT VENTURE

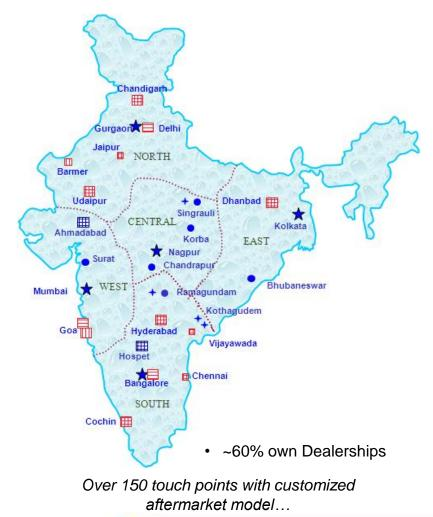


VECV Trucks and Buses Distribution network

Eicher Truck & Bus Network



Volvo Truck & Bus Network



VE COMMERCIAL VEHICLES

A VOLVO GROUP AND EICHER MOTORS JOINT VENTURE

After-market Parts Proliferation





New Parts warehouse at Pithampur

Front End Parts proliferation

Expanding consumption **Touch points &** Distribution reach





Ordering & delivery of Parts in time

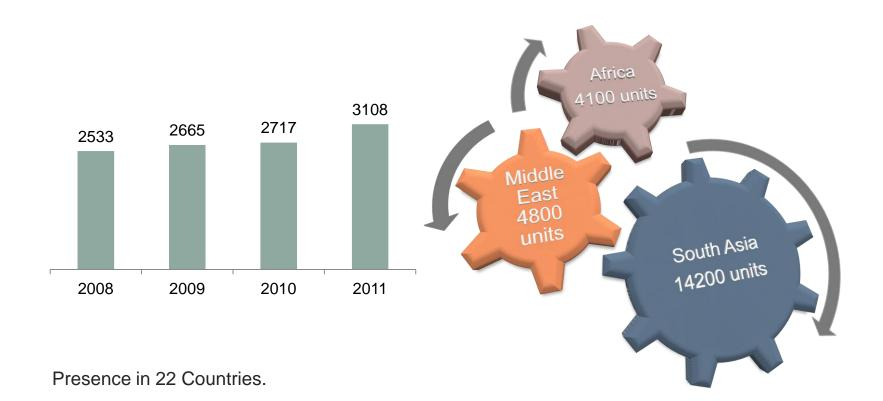
Use of **Technology &** Volvo best practices for planning & Logistics

VE COMMERCIAL VEHICLES





VECV Exports focus in emerging Markets



Export Strategy: Leveraging Volvo Distribution and develop Country-specific products

VE COMMERCIAL VEHICLES

A VOLVO GROUP AND EICHER MOTORS JOINT VENTURE



Product Development and Manufacturing *Frugal Engineering and lean manufacturing setup*

•Product Development spend is 2.0~2.5% of the Turnover

•PD Manpower of 300 in 2011 will be going up to 450 by 2012

•HD Platform indigenously developed at very low cost.

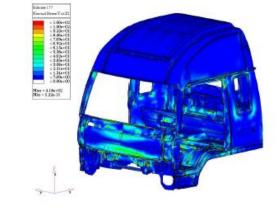
 End – End product development capability – Fully Equipped Engine, Transmission & Vehicle Development Center

Cab weld shop with robotic welding and integrated testing facilities

•State of the art CED Paint Shop under commissioning

•Extensive Supplier base with Strategic Ancillaries located around Indore













VE Powertrain (VEPT) Paving way for technology leadership

• Global engine platform for Medium Duty Engines (5 litre and 8 litre) for Volvo Group .

 Investments of 3.25 BINR / 450 MSEK for industrial infrastructure and 1.25 BINR / 175 MSEK for Product development

• Planned capacity of 100,000 engines in a phased manner; SOP July'13 .

•Euro 6 compliant Engines for Volvo Group.

•Same engine platform being adapted for Euro 3 and Euro 4 needs for VECV as well as Volvo Group .









New Bus Body building plant



- Create in-house capability for building bus bodies
- Investment of 1.25 BINR / 175 MSEK in phase-1; 1.8 BINR / 252 MSEK in phase-2
- Annual Capacity : 10,000 units, Phase-1 capacity 5000 units
- Product Range: Light, medium and heavy buses
- Rear engine semi low floor buses for school, city and intercity bus segments.





Other VECV Business Areas Components and Engineering Solutions

Eicher Engineering Components (EEC)

•Strategic supplier of drive line components to Eicher Trucks and Buses, with ambition to supply to the Volvo Group in the future

•Annual turnover of 2700 MINR / 385 MSEK in 2011.

•Three production facilities: Thane, Dewas and SEZ, Pithampur

•New plant under construction in Dewas

Eicher Engineering Solutions (EES)

Annual turnover of 581 MINR / 83 MSEK in 2011

•Comprehensive product development services -Class A surfacing, CAD, CAE, prototyping, etc.

•Supplying to Global Clients such as JCB, TEREX, Navistar, GM, Nissan etc besides inhouse Eicher requirements.






Complete Product Renewal

Changing Landscape

- Road Infrastructure improving, hence faster movement possible
- Changing Transport economy dynamics
- Emission norms to BSIV(Euro 4)





Sustained Fuel-efficiency Edge
Enhanced Reliability, Durability & comfort
Contemporary design with value-added features





Processes & Technology



Frugal Engineering & Local expertise

VE COMMERCIAL VEHICLES

A VOLVO GROUP AND EICHER MOTORS JOINT VENTURE



Key areas of Synergy with AB Volvo

- Product Development process
- Technology areas, like
 - Engine
 - Cabin
 - Vehicle analysis & Simulation Softwares

Quality Management Office .- CSI1 initiatives with support from UD.

□ Productivity Management Office with support from UD

□Volvo Parts for effective Parts Proliferation

Components business growth

Leveraging Distribution network for Exports markets

□ Selling and After Sales Processes









Thank You!



